C — Statistics concerning the judicial activity of the Court of First Instance

General activity of the Court of First Instance

1. New cases, completed cases, cases pending (2000–07)

New cases

- 2. Nature of proceedings (2000–07)
- 3. Type of action (2000–07)
- 4. Subject matter of the action (2000–07)

Completed cases

- 5. Nature of proceedings (2000–07)
- 6. Subject matter of the action (2007)
- 7. Subject matter of the action (2000–07) (judgments and orders)
- 8. Bench hearing action (2000–07)
- 9. Duration of proceedings in months (2000–07) (judgments and orders)

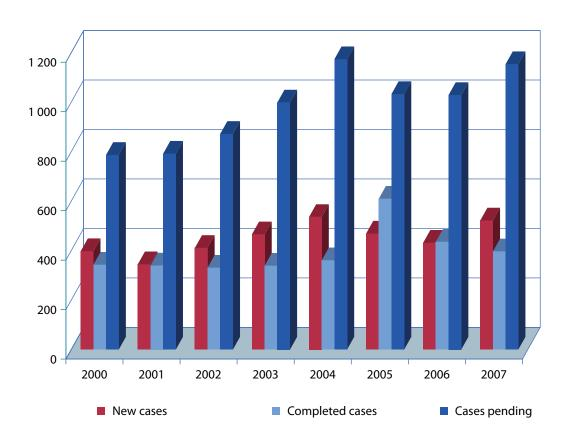
Cases pending as at 31 December

- 10. Nature of proceedings (2000–07)
- 11. Subject matter of the action (2000–07)
- 12. Bench hearing action (2000–07)

Miscellaneous

- 13. Proceedings for interim measures (2000–07)
- 14. Expedited procedures (2001–07)
- 15. Appeals against decisions of the Court of First Instance to the Court of Justice (1989–2007)
- 16. Distribution of appeals before the Court of Justice according to the nature of the proceedings (1989–2007)
- 17. Results of appeals before the Court of Justice (2007) (judgments and orders)
- 18. General trend (1989–2007) (new cases, completed cases, cases pending)

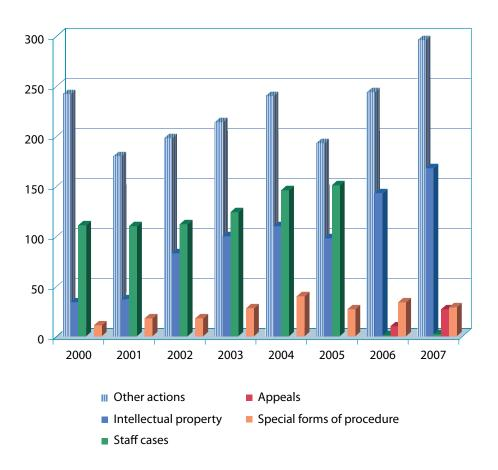
1. General activity of the Court of First Instance — New cases, completed cases, cases pending (2000–07) (1)



	2000	2001	2002	2003	2004	2005	2006	2007
New cases	398	345	411	466	536	469	432	522
Completed cases	343	340	331	339	361	610	436	397
Cases pending	787	792	872	999	1 174	1 033	1 029	1 154

(1) Unless otherwise indicated, this table and the following tables take account of special forms of procedure. The following are considered to be 'special forms of procedure': application to set a judgment aside (Article 41 of the Statute of the Court of Justice; Article 122 of the Rules of Procedure of the Court of First Instance); third-party proceedings (Article 42 of the Statute of the Court of Justice; Article 123 of the Rules of Procedure); revision of a judgment (Article 44 of the Statute of the Court of Justice; Article 125 of the Rules of Procedure); interpretation of a judgment (Article 43 of the Statute of the Court of Justice; Article 129 of the Rules of Procedure); taxation of costs (Article 92 of the Rules of Procedure); legal aid (Article 96 of the Rules of Procedure), and rectification of a judgment (Article 84 of the Rules of Procedure).

2. New cases — Nature of proceedings (2000–07) (1)

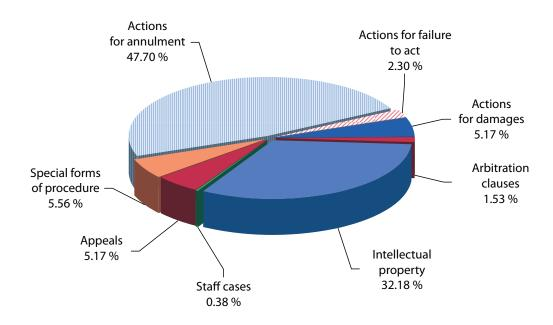


	2000	2001	2002	2003	2004	2005	2006	2007
Other actions	242	180	198	214	240	193	244	296
Intellectual property	34	37	83	100	110	98	143	168
Staff cases	111	110	112	124	146	151	1	2
Appeals							10	27
Special forms of procedure	11	18	18	28	40	27	34	29
Total	398	345	411	466	536	469	432	522

⁽¹⁾ The entry 'other actions' in this and the following tables refers to all direct actions other than actions brought by officials of the European Communities and intellectual property cases.

3. New cases — Type of action (2000–07)

Distribution in 2007

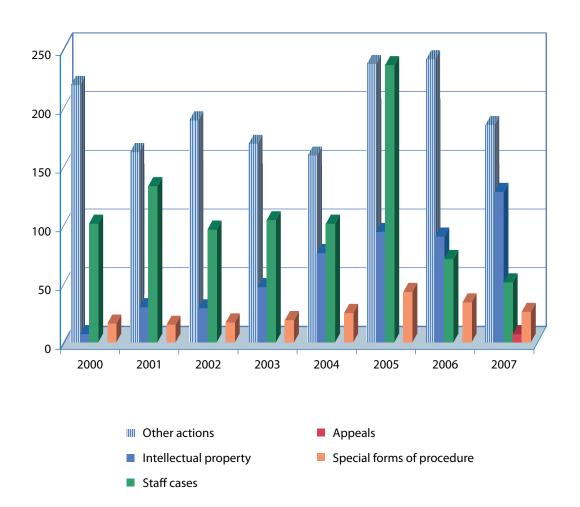


	2000	2001	2002	2003	2004	2005	2006	2007
Actions for annulment	219	134	172	174	199	160	223	249
Actions for failure to act	6	17	12	13	15	9	4	12
Actions for damages	17	21	12	24	18	16	8	27
Arbitration clauses		8	2	3	8	8	9	8
Intellectual property	34	37	83	100	110	98	143	168
Staff cases	111	110	112	124	146	151	1	2
Appeals							10	27
Special forms of procedure	11	18	18	28	40	27	34	29
Total	398	345	411	466	536	469	432	522

4. New cases — Subject matter of the action (2000-07)

	2000	2001	2002	2003	2004	2005	2006	2007
Accession of new States				1	1			
Agriculture	18	17	9	11	25	21	18	34
Approximation of laws		2	1	3	1			1
Arbitration clause		2	1			2	3	1
Association of the Overseas Countries and Territories	6	6		1				
Budget of the Communities								2
Commercial policy	8	4	5	6	12	5	18	9
Common Customs Tariff	1	2			1		2	1
Common foreign and security policy	1	3	6	2	4		5	12
Community own resources						2		
Company law	4	6	3	3	6	12	11	10
Competition	36	36	61	43	36	40	81	62
Culture	2	1					3	1
Customs union	14	2	6	5	11	2		4
Economic and monetary policy						1	2	
Energy		2		2			1	
Environment and consumers	14	2	8	14	30	18	21	41
European citizenship	2							
External relations	8	14	8	10	3	2	2	1
Fisheries policy	5	6	3	25	3	2		5
Free movement of goods	2	1			1			1
Freedom of establishment	7	1			1			
Freedom of movement for persons	1	3	2	7	1	2	4	4
Freedom to provide services							1	
Intellectual property	34	37	83	101	110	98	145	168
Justice and home affairs		1	1			1		3
Law governing the institutions	24	16	17	26	33	28	15	28
Regional policy		1	6	7	10	12	16	18
Research, information, education and statistics	1	3	1	3	6	9	5	10
Social policy	7	1	3	2	5	9	3	5
State aid	80	42	51	25	46	25	28	37
Taxation			1	5			1	2
Transport		2	1	1	3		1	4
Total EC Treaty	275	213	277	303	349	291	386	464
Total CS Treaty	1	4	2	11				
Total EA Treaty			2		1		1	
Staff Regulations	111	110	112	124	146	151	11	29
Special forms of procedure	11	18	18	28	40	27	34	29
Overall total	398	345	411	466	536	469	432	522

5. Completed cases — Nature of proceedings (2000–07)



	2000	2001	2002	2003	2004	2005	2006	2007
Other actions	219	162	189	169	159	237	241	185
Intellectual property	7	30	29	47	76	94	90	128
Staff cases	101	133	96	104	101	236	71	51
Appeals								7
Special forms of procedure	16	15	17	19	25	43	34	26
Total	343	340	331	339	361	610	436	397

6. Completed cases — Subject matter of the action (2007)

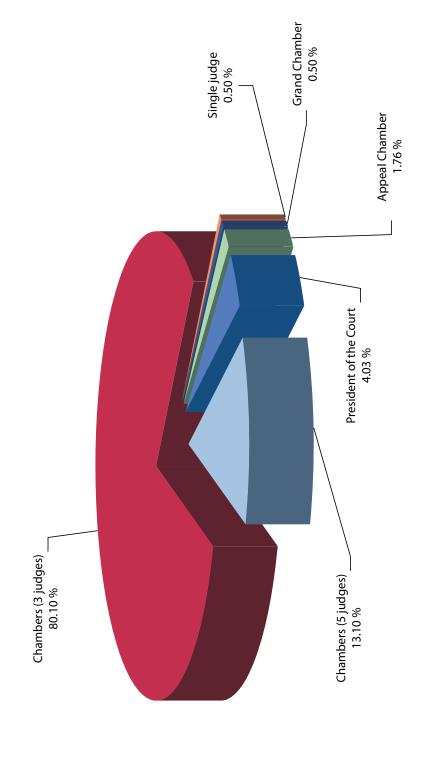
	Judgments	Orders	Total
Agriculture	5	6	11
Approximation of laws	1		1
Arbitration clause		1	1
Budget of the Communities		1	1
Commercial policy	1	3	4
Common Customs Tariff		1	1
Common foreign and security policy	3		3
Company law	2	4	6
Competition	30	8	38
Customs union	1	1	2
Economic and monetary policy		1	1
Energy		1	1
Environment and consumers	5	10	15
External relations	2	2	4
Fisheries policy	2	2	4
Freedom of movement for persons		4	4
Freedom to provide services		1	1
Intellectual property	99	30	129
Justice and home affairs		2	2
Law governing the institutions	7	10	17
Regional policy	3	3	6
Research, information, education and statistics	7	3	10
Social policy	2	1	3
State aid	22	14	36
Transport		1	1
Total EC Treaty	192	110	302
Total CS Treaty	10		10
Total EA Treaty	1		1
Staff Regulations	44	14	58
Special forms of procedure		26	26
Overall total	247	150	397

7. Completed cases — Subject matter of the action (2000–07) (judgments and orders)

	2000	2001	2002	2003	2004	2005	2006	2007
Accession of new States				1			1	
Agriculture	14	47	28	21	15	34	25	11
Approximation of laws			2	1	3			1
Arbitration clause	2			1	2	1		1
Association of the Overseas Countries and	1	2	6	4		4	2	
Territories								
Budget of the Communities								1
Commercial policy	17	5	6	6	1	7	13	4
Common Customs Tariff		3		2				1
Common foreign and security policy		3			2	5	4	3
Community own resources							2	
Company law	4	4	4	2	2	6	6	6
Competition	61	21	40	38	26	35	42	38
Culture			2	1				
Customs union	5	15	18	3	3	7	2	2
Economic and monetary policy							1	1
Energy							3	1
Environment and consumers	7		12	9	4	19	19	15
European citizenship	1	1						
External relations	6	2	6	11	7	11	5	4
Fisheries policy	1	7	2	2	6	2	24	4
Free movement of goods			2		1	1		
Freedom of establishment	3	4	2			1		
Freedom of movement for persons	1	2		8	2	1	4	4
Freedom to provide services	1							1
Intellectual property	7	30	29	47	76	94	91	129
Justice and home affairs			1	1		1		2
Law governing the institutions	31	19	15	20	16	35	14	17
Regional policy	5		1		4	4	7	6
Research, information, education and statistics	1		2	4		1	3	10
Social policy	18	2	2	1	4	6	5	3
State aid	35	12	31	26	54	53	54	36
Taxation				5	1		1	
Transport	2		2	2	1	1	2	1
Total EC Treaty	223	179	213	216	230	329	330	302
Total CS Treaty	3	10	4		5	1	1	10
Total EA Treaty		1	1			1		1
Staff Regulations	101	135	96	104	101	236	71	58
Special forms of procedure	16	15	17	19	25	43	34	26
Overall total	343	340	331	339	361	610	436	397

8. Completed cases — Bench hearing action (2000-07)

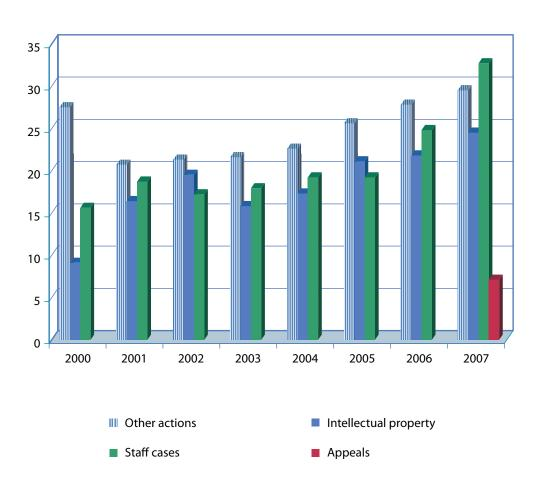
Distribution in 2007



178 Annual Report 2007

	lstoT	2	7	16	52	318	2	397
2007	Orders		4	16	8	122		150
	stnemgbul	2	3		44	196	2	247
	stoT			19	52	355	7	436
2006	Orders			19	33	157		209
.,	stnemgbut				22	198	7	227
	lstoT	9		25	62	510	7	610
2005	Orders			25	34	329		388
, ,	stnemgbut	9			28	181	7	222
	Total			7	64	276	14	361
2004	Orders			7	46	135	_	189
	stnemgbut				18	141	13	172
	lstoT			8	39	277	15	339
2003	Orders			8	21	131	_	161
	stnemgbul				18	146	14	178
	lstoT			4	64	257	9	331
2002	Orders			4	16	113	-	134
	stnemgbut				48	144	5	197
	lstoT			9	42	280	12	340
2001	Orders			9	25	145	2	178
	Judgments				17	135	10	162
	lstoT			3	112	213	15	343
2000	Orders			3	28	117	4	152
	stnemgbut				84	96	11	191
		Grand Chamber	Appeal Chamber	President of the Court	Chambers (5 judges)	Chambers (3 judges)	Single judge	Total 191 152 343 162 17

9. Completed cases — Duration of proceedings in months (2000–07) (1) (judgments and orders)

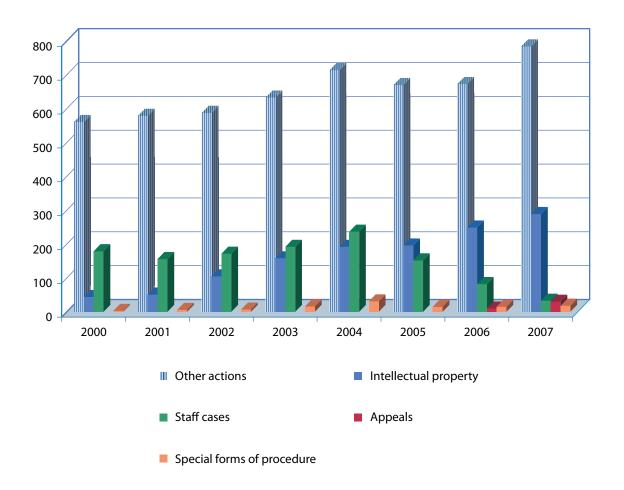


	2000	2001	2002	2003	2004	2005	2006	2007
Other actions	27.5	20.7	21.3	21.6	22.6	25.6	27.8	29.5
Intellectual property	9.1	16.4	19.5	15.8	17.3	21.1	21.8	24.5
Staff cases	15.6	18.7	17.2	17.9	19.2	19.2	24.8	32.7
Appeals								7.1

The duration of proceedings is expressed in months and tenths of months.

⁽¹⁾ The calculation of the average duration of proceedings does not take account of: cases ruled upon by interlocutory judgment; special forms of procedure; cases referred by the Court of Justice following the amendment of the division of jurisdiction between it and the Court of First Instance; cases referred by the Court of First Instance after the Civil Service Tribunal began operating.

10. Cases pending as at 31 December — Nature of proceedings (2000–07)



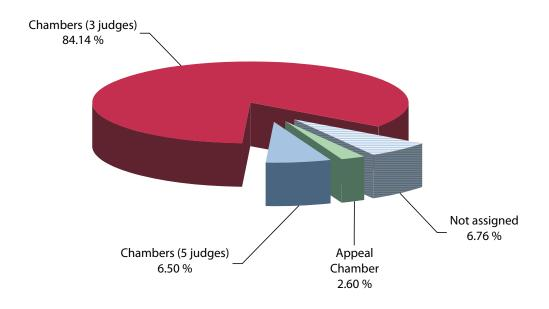
	2000	2001	2002	2003	2004	2005	2006	2007
Other actions	561	579	588	633	714	670	673	784
Intellectual property	44	51	105	158	192	196	249	289
Staff cases	179	156	172	192	237	152	82	33
Appeals							10	30
Special forms of procedure	3	6	7	16	31	15	15	18
Total	787	792	872	999	1 174	1 033	1 029	1 154

11. Cases pending as at 31 December — Subject matter of the action (2000–07)

	2000	2001	2002	2003	2004	2005	2006	2007
Accession of new States					1	1		
Agriculture	144	114	95	85	95	82	74	97
Approximation of laws		2	1	3	1	1	1	1
Arbitration clause		2	3	2		1	3	3
Association of the Overseas Countries and Territories	11	15	9	6	6	2		
Budget of the Communities								1
Commercial policy	16	15	14	14	25	23	28	33
Common Customs Tariff	3	2	2		1	1	3	3
Common foreign and security policy	3	3	9	11	13	8	9	18
Community own resources						2		
Company law	4	6	5	6	10	16	23	27
Competition	78	93	114	119	129	134	173	197
Culture	2	3	1				3	4
Customs union	33	20	8	10	18	13	11	13
Economic and monetary policy						1	2	1
Energy		2	2	4	4	4	2	1
Environment and consumers	15	17	13	18	44	43	44	70
European citizenship	1							
External relations	9	21	23	22	18	9	6	3
Fisheries policy	8	7	8	31	28	28	4	5
Free movement of goods	2	3	1	1	1			1
Freedom of establishment	5	2			1			
Freedom of movement for persons		1	3	2	1	2	3	3
Freedom to provide services							1	
Intellectual property	44	51	105	159	193	197	251	290
Justice and home affairs		1	1					1
Law governing the institutions	27	24	26	32	49	42	43	54
Regional policy		1	6	13	19	27	36	48
Research, information, education and statistics	1	4	3	2	8	16	18	18
Social policy	4	3	4	5	6	9	7	9
State aid	177	207	227	226	218	190	164	165
Taxation			1	1				2
Transport	1	3	2	1	3	2	1	4
Total EC Treaty	588	622	686	773	892	854	910	1 072
Total CS Treaty	14	8	6	17	12	11	10	
Total EA Treaty	1		1	1	2	1	2	1
Staff Regulations	181	156	172	192	237	152	92	63
Special forms of procedure	3	6	7	16	31	15	15	18
Overall total	787	792	872	999	1 174	1 033	1 029	1 154

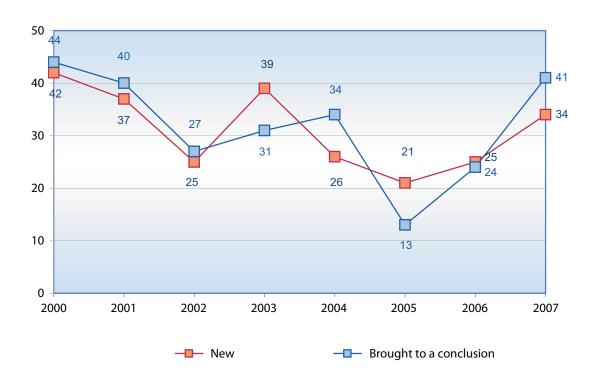
12. Cases pending as at 31 December — Bench hearing action (2000–07) (1)

Distribution in 2007



	2000	2001	2002	2003	2004	2005	2006	2007
Grand Chamber					6	1	2	
Appeal Chamber							10	30
President of the Court							1	
Chambers (5 judges)	247	264	276	251	187	146	117	75
Chambers (3 judges)	512	479	532	691	914	846	825	971
Single judge	5	3	8	6	1	4	2	
Not assigned	23	46	56	51	66	36	72	78
Total	787	792	872	999	1 174	1 033	1 029	1 154

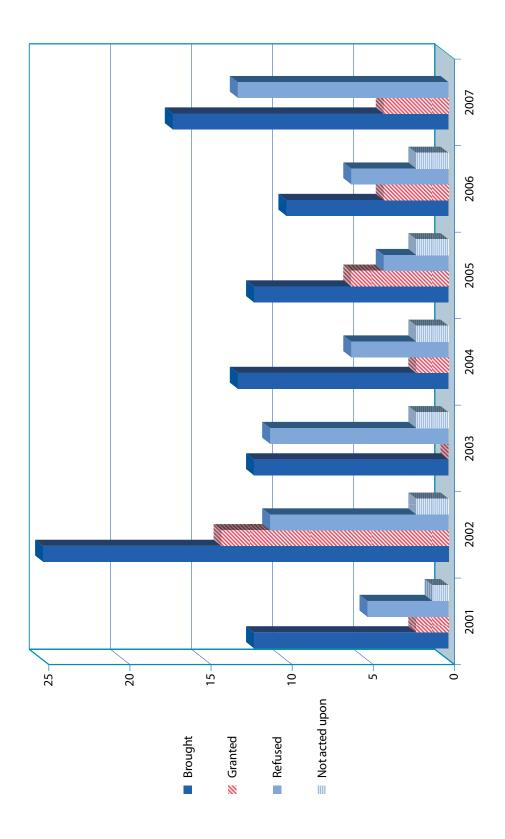
13. *Miscellaneous* — Proceedings for interim measures (2000–07)



Distribution in 2007

		Applications		Outcome					
	New applications for interim measures	Applications for interim measures brought to a conclusion	Dismissed	Granted	Removal from the register/no need to adjudicate				
Agriculture	2	3	2	1					
State aid	3	3	2		1				
Competition	3	2	2						
Culture	1	1			1				
Law governing the institutions	5	5	4	1					
Environment and consumers	13	19	17	2					
Fisheries policy	1	1			1				
Regional policy	2	2	2						
Social policy	1	2	2						
Intellectual property	1								
Research, information, education and statistics	2	3	2		1				
Total EC Treaty	34	41	33	4	4				
Overall total	34	41	33	4	4				

14. Miscellaneous — Expedited procedures (2001-07)

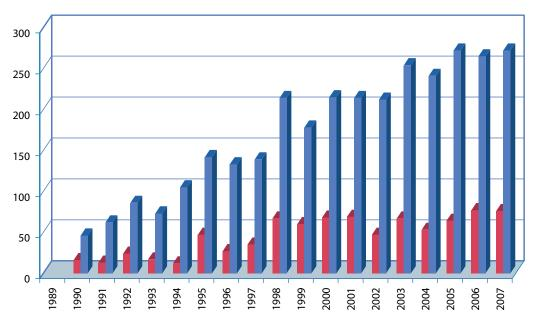


		Brought	Agriculture	Commercial policy	Common foreign and security policy	Community own resources	Company law	Competition 1	Environment and consumers	External relations	Fisheries policy	Freedom of movement for persons	Law governing the institutions 3	Research, information, education and statistics	Staff Regulations 3	State aid 3	Transport	Total 12
70	ŏ	Granted														7		ر
2001	utcome	Refused		-											m			Ľ
	шe	Not acted upon											_					-
		Brought	-	-				15		-			2	-	7	2		3
70	ō	Granted						13		-								7
2002	Outcome	besuìeЯ		-	-			7					3		-	c		7
	ne	Not acted upon						-							-			۲
		Brought	-					-	-	-			2			c		÷
20	5	Granted																c
2003	Outcome	Pefused	7					_	_	_			4			2		7
	шe	Not acted upon												_		-		٢
		Brought					4	က	-		-	-	_		-		-	Ç
20	ō	Granted					-				_							٢
2004	Outcome	besuìeЯ					7		_				2		-			١
	ne	Not acted upon										-					-	٢
		Brought	7			7	m	7	7				_					,
2005	O	Granted					7	c	-									٧
25	Outcome	besuìeЯ					-	7					-					,
	e e	Not acted upon					-		-									۲
		Brought	7					4	m							-		ç
2006	Out	Granted	-					7	-									,
ဖွ	Outcome	pəsnjəЯ	m					7	-									V
	ē	Not acted upon				7												۲
		Brought		7	m		-	-	7				_	-		-		1
2007	Out	Granted		—	7				—									,
_	Outcome	pəsnjəy			-			-	7				_	_		7		
	a	Not acted upon																C

The Court of First Instance may decide pursuant to Article 76a of the Rules of Procedure to deal with a case before it under an expedited procedure. That provision has been applicable since 1 February 2001.

The category 'Not acted upon' covers the following instances: withdrawal of the application for expedition, discontinuance of the action and cases in which the action is disposed of by way of order before the application for expedition has been ruled upon.

15. *Miscellaneous* — Appeals against decisions of the Court of First Instance to the Court of Justice (1989–2007)



- Number of decisions against which appeals were brought
- Total number of decisions open to challenge (1)

	Number of decisions against which appeals were brought	Total number of decisions open to challenge (1)	Percentage of decisions against which appeals were brought (%)
1989			
1990	16	46	35
1991	13	62	21
1992	24	86	28
1993	17	73	23
1994	12	105	11
1995	47	142	33
1996	27	133	20
1997	35	139	25
1998	67	214	31
1999	60	178	34
2000	68	215	32
2001	69	214	32
2002	47	212	22
2003	67	254	26
2004	53	241	22
2005	64	272	24
2006	77	265	29
2007	76	272	28

⁽¹⁾ Total number of decisions open to challenge — judgments, and orders relating to admissibility, concerning interim measures, declaring that there was no need to give a decision or refusing leave to intervene — in respect of which the period for bringing an appeal expired or against which an appeal was brought.

Miscellaneous — Distribution of appeals before the Court of Justice according to the nature of the proceedings (1989–2007) 16.

	Appeals as a percentage	40 %		19%	31 %	% 00	31 %
1998	Decisions open to challenge	120		93	213	-	214
	sls9qqA	48		18	99	-	. 29
	Appeals as a percentage	% 97		25 %	25 %		25 %
1997	egnelledo ot	86		53 2	139 2		139 2
_	slsəqqA nəqo snoisisəQ	22		13	35 1		35 1
	percentage	%:		%9 1	70%		%07
9	e se sleaqqA	25		Ľ			
1996	nego snoisioed ognelleho of	59		74	133		133
	sla9qqA	15		12	27		27
	Appeals as a percentage	42 %		18 %	33 %		33 %
1995	Decisions open to challenge	91		51	142		142
	sla9qqA	38		6	47		47
	Appeals as a percentage	16%		8 %	11 %		11 %
1994	Decisions open to challenge	4		61	105		105
	slsaqqA	7		2	12		12
	Appeals as a percentage	35%		18%	22 %	100%	23 %
1993	Decisions open to challenge	17		55	72	-	73
	sls9qqA · · · G	9		10	16	-	17
	Appeals as a percentage	48 %		15 %	27 %	100 %	28 %
1992	Decisions open to challenge	31		54	85	-	98
	sls9qqA	15		∞	23	-	24
	Appeals as a percentage	31%		17%	21%		21%
1991	Decisions open to challenge	16		46	62		62
	sla9qqA	5		8	13		13
	Appeals as a percentage	25 %		37 %	35 %		35 %
1990	Decisions open to challenge	8		38	46		46
	sla9qqA	2		14	16		16
		Other actions	ntellectual property	taff cases	Sub-total	pecial forms of procedure	Total

	262242242d	ا 0	, 0	, 0	νο		٠,0
_	Appeals as a percentage	32 %	22 %	22 %	28 %		28 %
2007	Decisions open ochallenge	163	63	46	272		272
	s l s a q q A	52	14	10	76		76
	Appeals as a percentage	32 %	31%	22 %	29 %		29 %
2006	fo challenge	46	59	09	265		265
Ž	Appeals Decisions open	46 1,	8	3	77 26		77 26
	percentage	, %	. %	%	· %		
72	ь гь гlвэqqA	31	23	14	24		24%
2005	Decisions open ochallenge	120	71	8	272		272
	sle9qqA	37	16	=	64		64
4	Appeals as a ercentage	36 %	16 %	%9	22 %		22 %
2004	Decisions open to challenge	114	45	82	241		241
	slaaqqA	41	7	5	53		53
•	Appeals as a percentage	38 %	21 %	10%	26 %		26 %
2003	Decisions open to challenge	134	33	87	254		254
	sleaqqA	51	7	6	29		67
	Appeals as a percentage	24%	30%	16%	22%		22%
2002	Decisions open to challenge	134	20	28	212		212
	sle9qqA	32	9	6	47		47
_	Appeals as a percentage	35 %	52 %	21 %	32 %	100 %	32 %
2001	Decisions open to challenge	115	25	73	213	-	214
	sle9qqA	40	13	15	89	-	69
	Appeals as a percentage	44%	14%	11%	31%	100%	32%
2000	Decisions open to challenge	132	7	75	214	-	215
	slsaqqA	28	-	8	29	-	89
	Appeals as a percentage	38 %	100 %	24 %	34 %		34 %
1999	Decisions open to challenge	118	-	29	178		178
	Appeals	45	-	14	09		60 178
		Other actions	Intellectual property	Staff cases	Sub-total	Special forms of procedure	Total

17. *Miscellaneous* — Results of appeals before the Court of Justice (2007)

(judgments and orders)

	Appeal dismissed	Decision totally or partially set aside and no referral back	Decision totally or partially set aside and referral back	Removal from the register/ no need to adjudicate	Total
Agriculture	2				2
Common foreign and security policy	2		1		3
Community own resources	2				2
Company law	2				2
Competition	13	1		1	15
Customs union	3				3
Environment and consumers	5	1			6
External relations	2				2
Fisheries policy	1				1
Freedom to provide services	1				1
Intellectual property	15	1	2	2	20
Law governing the institutions	4	1			5
Regional policy	2	2			4
Staff Regulations	13	1	3		17
State aid	5	1		1	7
Total	72	8	6	4	90

18. Miscellaneous — General trend (1989–2007)

New cases, completed cases, cases pending

	New cases (1)	Completed cases (2)	Cases pending as at 31 December
1989	169	1	168
1990	59	82	145
1991	95	67	173
1992	123	125	171
1993	596	106	661
1994	409	442	628
1995	253	265	616
1996	229	186	659
1997	644	186	1 117
1998	238	348	1 007
1999	384	659	732
2000	398	343	787
2001	345	340	792
2002	411	331	872
2003	466	339	999
2004	536	361	1 174
2005	469	610	1 033
2006	432	436	1 029
2007	522	397	1 154
Total	6 778	5 624	

^{(1) 1989:} the Court of Justice referred 153 cases to the newly created Court of First Instance. 1993: the Court of Justice referred 451 cases as a result of the first extension of the jurisdiction of the Court of

^{1994:} the Court of Justice referred 14 cases as a result of the second extension of the jurisdiction of the Court of First Instance.

^{2004–05:} the Court of Justice referred 25 cases as a result of the third extension of the jurisdiction of the Court of First Instance.

^{(2) 2005–06:} the Court of First Instance referred 118 cases to the newly created Civil Service Tribunal.