

Annual Report 2023 Statistics concerning the judicial activity of the General Court







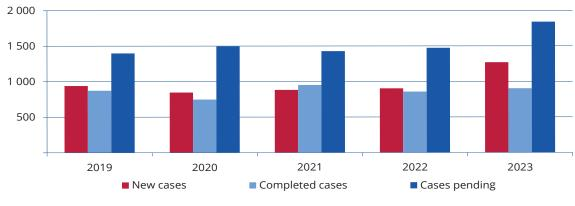
Statistics concerning the judicial activity of the General Court

Statistics concerning the judicial activity of the General Court

1.	deficial activity of the deficial court - New cases, completed cases, cases pending (2019-202)	ر (۱
II.	New cases – Nature of proceedings (2019-2023)	6
111.	New cases – Type of action (2019-2023)	7
IV.	New cases – Subject matter of the action (2019-2023)	8
V.	Completed cases – Nature of proceedings (2019-2023)	9
VI.	Completed cases – Subject matter of the action (2023)	10
VII.	Completed cases – Subject matter of the action (2019-2023)	11
VIII.	Completed cases – Bench hearing action (2019-2023)	12
IX.	Completed cases – Duration of proceedings in months (2019-2023)	13
Х.	Duration of proceedings in months (2019-2023)	14
XI.	Cases pending as at 31 December – Nature of proceedings (2019-2023)	15
XII.	Cases pending as at 31 December – Subject matter of the action (2019-2023)	16
XIII.	Cases pending as at 31 December – Bench hearing action (2019-2023)	17
XIV.	Miscellaneous – Proceedings for interim measures (2019-2023)	18
XV.	Miscellaneous – Expedited procedures (2019-2023)	19
XVI.	Miscellaneous – Appeals against decisions of the General Court to the Court of Justice (1990-2023)	21
XVII.	Miscellaneous – Distribution of appeals before the Court of Justice according to the nature of the proceedings (2019-2023)	23
XVIII.	Miscellaneous – Results of appeals before the Court of Justice (2023)	24
XIX.	Miscellaneous – Results of appeals before the Court of Justice (2019-2023)	25
XX.	Miscellaneous – General trend (1989-2023)	26
XXI.	Activity of the Registry of the General Court (2019-2023)	27
XXII.	Methods of lodging procedural documents before the General Court	28

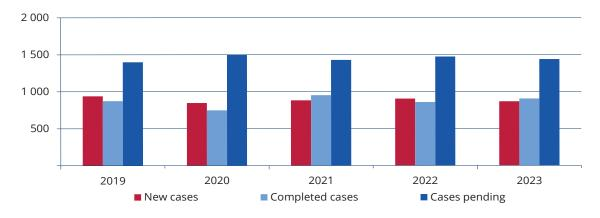
XXIII.	Pages lodged by e-Curia (2019-2023)	29
XXIV.	Notices in the Official Journal of the European Union (2019-2023)	30
XXV.	Cases pleaded (2019-2023)	31
XXVI.	Hearings (2019-2023)	32

I. General activity of the General Court – New cases, completed cases, cases pending (2019-2023) ^{1 2}



General activity	2019	2020	2021	2022	2023
New cases	939	847	882	904	1 271
Completed cases	874	748	951	858	904
Cases pending	1 398	1 497	1 428	1 474	1 841

With respect to 2023, the graphic and table below set out the new and pending cases so as to reflect the fact that a series of 404 essentially identical cases concerning the pension rights of Members of the European Parliament was lodged at the end of the year (cases T-620/23 to T-1023/23). In order to take account of that specific factor those cases have been accounted for as a single case in the following figures.



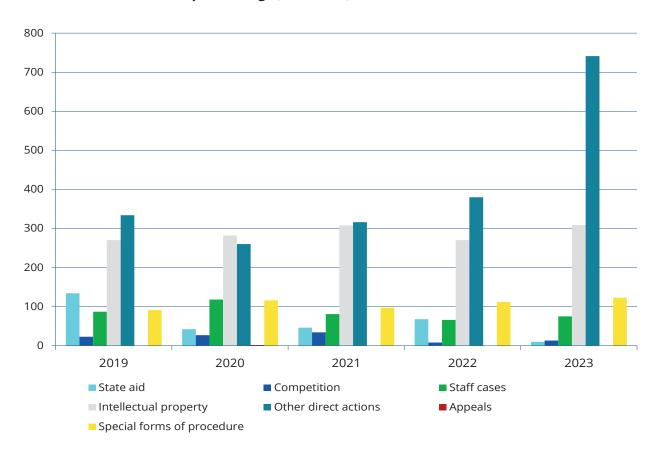
General activity	2019	2020	2021	2022	2023
New cases	939	847	882	904	868
Completed cases	874	748	951	858	904
Cases pending	1 398	1 497	1 428	1 474	1 438

1| Unless otherwise indicated, this table and the following tables take account of special forms of procedure.

The following are considered to be 'special forms of procedure': application to set aside a judgment by default (Article 41 of the Statute of the Court of Justice; Article 166 of the Rules of Procedure of the General Court); third-party proceedings (Article 42 of the Statute of the Court of Justice; Article 167 of the Rules of Procedure); interpretation (Article 43 of the Statute of the Court of Justice; Article 168 of the Rules of Procedure); revision (Article 44 of the Statute of the Court of Justice; Article 169 of the Rules of Procedure); legal aid (Article 148 of the Rules of Procedure); rectification (Article 164 of the Rules of Procedure); failure to adjudicate (Article 165 of the Rules of Procedure); and dispute concerning the costs to be recovered (Article 170 of the Rules of Procedure).

2 Unless otherwise indicated, this table and the following tables do not take account of proceedings concerning interim measures.

II. New cases - Nature of proceedings (2019-2023) ¹

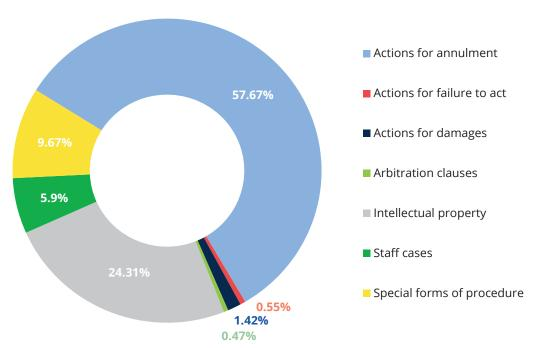


Nature of proceedings	2019	2020	2021	2022	2023
State aid	134	42	46	68	10
Competition	23	27	34	8	13
Staff cases	87	118	81	66	75
Intellectual property	270	282	308	270	309
Other direct actions	334	260	316	380	741
Appeals	0	2	0	0	0
Special forms of procedure	91	116	97	112	123
Total	939	847	882	904	1 271

^{1|} With respect to 2023, the series of 404 essentially identical cases, T-620/23 to T-1023/23, has had an impact on the number of new cases in the category of 'Other direct actions'.

III. New cases - Type of action (2019-2023) ¹

2023



Type of action	2019	2020	2021	2022	2023
Actions for annulment	445	284	343	414	733
Actions for failure to act	14	15	21	18	7
Actions for damages	24	17	28	9	18
Arbitration clauses	8	13	4	15	6
Intellectual property	270	282	308	270	309
Staff cases	87	118	81	66	75
Appeals	0	2	0	0	0
Special forms of procedure	91	116	97	112	123
Total	939	847	882	904	1 271

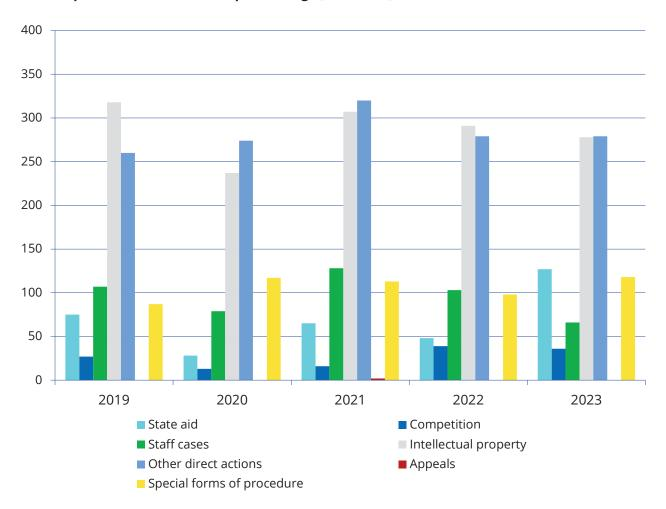
^{1|} With respect to 2023, the series of 404 essentially identical cases, T-620/23 to T-1023/23, has had an impact on the number of new cases in the category of 'Actions for annulment'.

IV. New cases – Subject matter of the action (2019-2023) ¹

Subject matter of the action	2019	2020	2021	2022	2023
Access to documents	17	8	32	15	22
Accession of new States	0	0	0	0	1
Agriculture	12	14	13	20	14
Approximation of laws	2	0	0	0	0
Arbitration clause	8	15	4	16	6
Area of freedom, security and justice	1	0	3	1	1
Citizenship of the Union	1	1	1	0	0
Commercial policy	13	27	15	12	12
Common fisheries policy	0	0	1	4	1
Common foreign and security policy	1	0	0	0	0
Company law	0	1	0	0	0
Competition	23	27	34	8	13
Consumer protection	1	3	4	0	0
Customs union and Common Customs Tariff	2	0	3	1	0
Economic and monetary policy	24	36	34	49	56
Economic, social and territorial cohesion	3	0	2	4	1
Education, vocational training, youth and sport	1	0	0	0	0
Employment	0	0	1	0	0
Energy	8	8	9	5	8
Environment	10	8	11	15	9
External action by the European Union	6	3	2	0	0
Financial provisions (budget, financial framework, own resources, combating fraud)	5	4	8	3	6
Free movement of capital	0	0	1	0	0
Free movement of goods	0	0	1	1	0
Freedom of movement for persons	2	0	0	1	1
Freedom to provide services	0	1	1	1	1
Intellectual property	270	282	308	270	310
Law governing the institutions	148	65	73	77	470
Public health	5	8	25	21	24
Public procurement	10	13	19	17	12
Registration, evaluation, authorisation and restriction of chemicals (REACH Regulation)	6	7	2	3	5
Regulation of digital markets and services	0	0	0	0	6
Research and technological development and space	3	6	0	4	2
Restrictive measures (external action)	42	25	42	103	63
Social policy	1	0	8	6	0
State aid	134	42	46	68	10
Taxation	0	0	0	1	9
Trans-European networks	1	1	0	0	1
Transport	1	6	1	0	2
Total EC Treaty/TFEU	761	611	704	726	1 066
Special forms of procedure	91	116	97	112	123
Staff Regulations	87	120	81	66	82
OVERALL TOTAL	939	847	882	904	1 271

^{1|} With respect to 2023, the series of 404 essentially identical cases, T-620/23 to T-1023/23, has had an impact on the number of new cases in the field of 'Law governing the institutions'.

V. Completed cases – Nature of proceedings (2019-2023)



Nature of proceedings	2019	2020	2021	2022	2023
State aid	75	28	65	48	127
Competition	27	13	16	39	36
Staff cases	107	79	128	103	66
Intellectual property	318	237	307	291	278
Other direct actions	260	274	320	279	279
Appeals	0	0	2	0	0
Special forms of procedure	87	117	113	98	118
Total	874	748	951	858	904

VI. Completed cases – Subject matter of the action (2023)

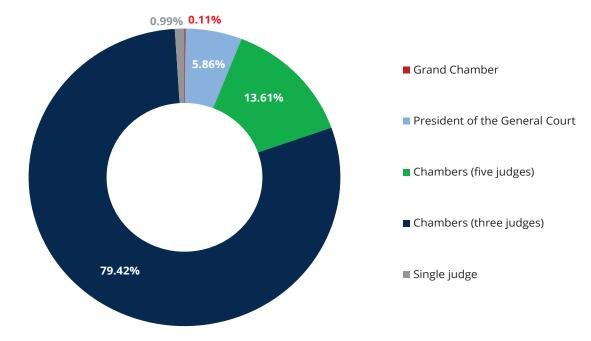
Subject matter of the action	Judgments	Orders	Total
Access to documents	10	7	17
Agriculture	12	2	14
Arbitration clause	17	5	22
Area of freedom, security and justice	0	1	1
Commercial policy	10	6	16
Competition	32	4	36
Consumer protection	1	0	1
Customs union and Common Customs Tariff	1	0	1
Economic and monetary policy	16	6	22
Energy	3	1	4
Environment	8	3	11
Financial provisions (budget, financial framework, own resources, combating fraud)	1	1	2
Free movement of goods	1	0	1
Freedom of movement for persons	0	1	1
Intellectual property	224	55	279
Law governing the institutions	11	33	44
Public health	0	11	11
Public procurement	10	5	15
Registration, evaluation, authorisation and restriction of chemicals (REACH Regulation)	5	1	6
Research and technological development and space	2	2	4
Restrictive measures (external action)	56	13	69
Social policy	0	4	4
State aid	68	59	127
Taxation	0	9	9
Trans-European networks	1	0	1
Transport	0	1	1
Total EC Treaty/TFEU	489	230	719
Special forms of procedure	0	118	118
Staff Regulations	40	27	67
OVERALL TOTAL	529	375	904

VII. Completed cases – Subject matter of the action (2019-2023) (Judgments and orders)

Subject matter of the action	2019	2020	2021	2022	2023
Access to documents	17	14	12	29	17
Agriculture	33	15	11	13	14
Approximation of laws	4	3	1	0	0
Arbitration clause	13	6	17	7	22
Area of freedom, security and justice	0	2	1	2	1
Citizenship of the Union	1	0	1	1	0
Commercial policy	12	5	15	42	16
Common fisheries policy	0	2	0	1	0
Common foreign and security policy	0	1	0	0	0
Company law	1	0	1	0	0
Competition	27	13	16	39	36
Consumer protection	1	2	1	0	1
Customs union and Common Customs Tariff	0	2	0	3	1
Economic and monetary policy	13	18	11	24	22
Economic, social and territorial cohesion	2	1	1	3	0
Education, vocational training, youth and sport	0	1	1	0	0
Employment	0	0	1	0	0
Energy	3	5	4	5	4
Environment	6	6	9	9	11
External action by the European Union	3	2	5	1	0
Financial provisions (budget, financial framework, own resources, combating fraud)	4	9	5	7	2
Free movement of capital	1	0	1	0	0
Free movement of goods	0	0	0	0	1
Freedom of establishment	1	0	0	0	0
Freedom of movement for persons	1	1	0	1	1
Freedom to provide services	0	0	0	3	0
Intellectual property	318	237	307	291	279
Law governing the institutions	71	127	105	46	44
Public health	7	6	19	21	11
Public procurement	17	7	15	20	15
Registration, evaluation, authorisation and restriction of chemicals (REACH Regulation)	10	4	9	2	6
Research and technological development and space	3	2	5	1	4
Restrictive measures (external action)	30	32	56	32	69
Social policy	1	1	6	4	4
State aid	75	28	65	48	127
Taxation	2	0	0	0	9
Trans-European networks	2	0	1	0	1
Transport	0	0	6	2	1
Total EC Treaty/TFEU	679	552	708	657	719
Special forms of procedure	87	117	113	98	118
Staff Regulations	108	79	130	103	67
OVERALL TOTAL	874	748	951	858	904

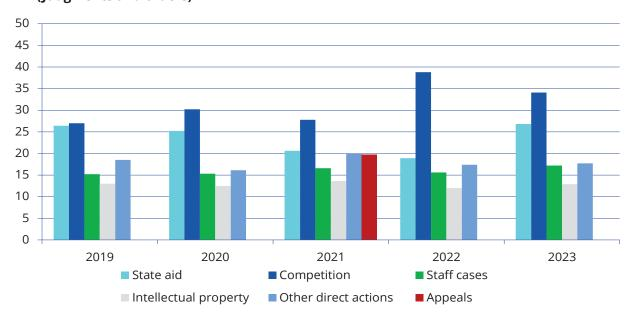
VIII. Completed cases – Bench hearing action (2019-2023)

2023



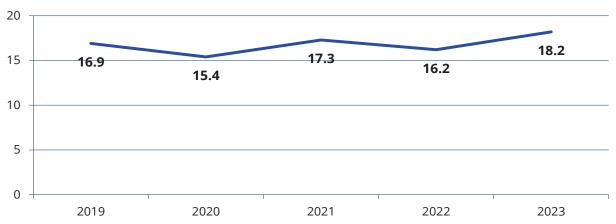
Bench hearing action	Judgments in 2019	Orders in 2019	Total in 2019	Judgments in 2020	Orders in 2020	Total in 2020	Judgments in 2021	Orders in 2021	Total in 2021	Judgments in 2022	Orders in 2022	Total in 2022	Judgments in 2023	Orders in 2023	Total in 2023
Grand Chamber	0	1	1	0	0	0	0	0	0	1	0	1	1	0	1
Appeal Chamber	0	2	2	0	0	0	0	0	0	0	0	0	0	0	0
President of the General Court	0	47	47	0	73	73	0	64	64	0	55	55	0	53	53
Chambers (five judges)	50	9	59	104	7	111	73	14	87	92	8	100	113	10	123
Chambers (three judges)	499	261	760	309	254	563	489	308	797	394	306	700	407	311	718
Single judge	5	0	5	1	0	1	3	0	3	2	0	2	8	1	9
Total	554	320	874	414	334	748	565	386	951	489	369	858	529	375	904

IX. Completed cases – Duration of proceedings in months (2019-2023) ¹ (Judgments and orders)



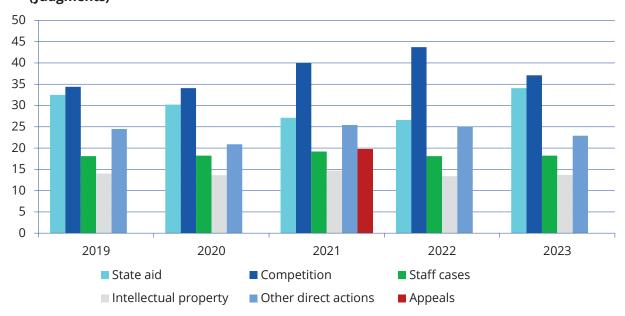
Completed cases	2019	2020	2021	2022	2023
State aid	26.4	25.2	20.6	18.9	26.8
Competition	27	30.2	27.8	38.8	34.1
Staff cases	15.2	15.3	16.6	15.6	17.2
Intellectual property	13	12.5	13.6	12	12.9
Other direct actions	18.5	16.1	19.9	17.4	17.7
Appeals	0	0	19.7	0	0
All cases	16.9	15.4	17.3	16.2	18.2

Duration of proceedings (in months) All cases disposed of by way of judgment or order



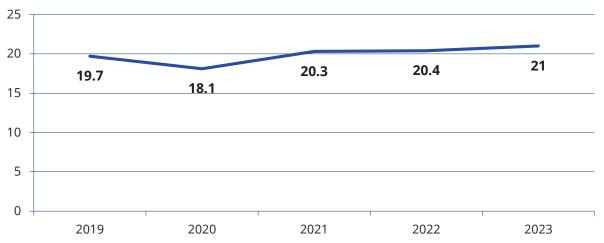
The duration of proceedings is expressed in months and tenths of months. The calculation of the average duration of proceedings does not take account of: cases ruled upon by interlocutory judgment; special forms of procedure; appeals concerning interim measures or interventions; staff cases transferred to the General Court on 1 September 2016.

X. Duration of proceedings in months (2019-2023) ¹ (Judgments)



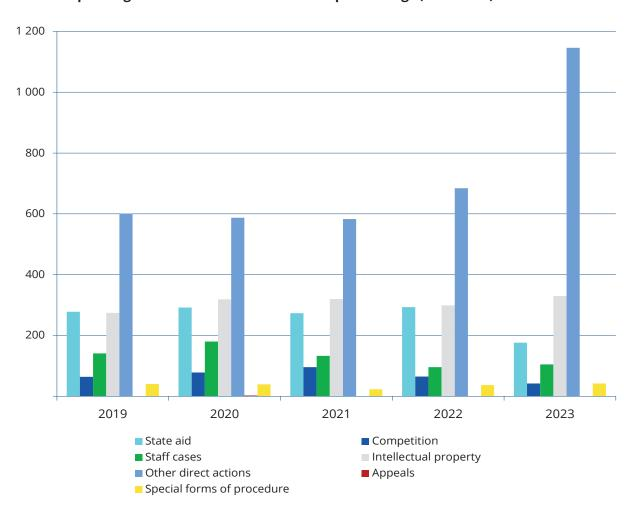
Completed cases	2019	2020	2021	2022	2023
State aid	32.5	30.2	27.1	26.6	34.1
Competition	34.4	34.1	40	43.7	37.1
Staff cases	18.1	18.2	19.2	18.1	18.2
Intellectual property	14	13.6	14.7	13.4	13.7
Other direct actions	24.5	20.9	25.4	25.1	22.9
Appeals	0	0	19.8	0	0
All cases	19.7	18.1	20.3	20.4	21

Duration of proceedings (in months) All cases disposed of by way of judgment



^{1|} The duration of proceedings is expressed in months and tenths of months. The calculation of the average duration of proceedings does not take account of: cases ruled upon by interlocutory judgment; special forms of procedure; appeals concerning interim measures or interventions; staff cases transferred to the General Court on 1 September 2016.

XI. Cases pending as at 31 December - Nature of proceedings (2019-2023) 1



Nature of proceedings	2019	2020	2021	2022	2023
State aid	278	292	273	293	176
Competition	64	78	96	65	42
Staff cases	141	180	133	96	105
Intellectual property	274	319	320	299	330
Other direct actions	601	587	583	684	1 146
Appeals	0	2	0	0	0
Special forms of procedure	40	39	23	37	42
Total	1 398	1 497	1 428	1 474	1 841

With respect to 2023, the series of 404 essentially identical cases, T-620/23 to T-1023/23, has had an impact on the number of cases pending in the category of 'Other direct actions'.

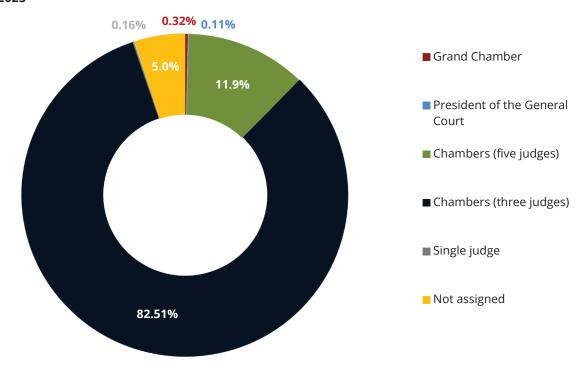
XII. Cases pending as at 31 December - Subject matter of the action (2019-2023) ¹

Subject matter of the action	2019	2020	2021	2022	2023
Access to documents	30	24	44	30	35
Accession of new States	0	0	0	0	1
Agriculture	22	21	23	30	30
Approximation of laws	4	1	0	0	0
Arbitration clause	22	31	18	27	11
Area of freedom, security and justice	2	0	2	1	1
Citizenship of the Union	0	1	1	0	0
Commercial policy	41	63	63	33	29
Common fisheries policy	2	0	1	4	5
Common foreign and security policy	1	0	0	0	0
Company law	0	1	0	0	0
Competition	64	78	96	65	42
Consumer protection	1	2	5	5	4
Customs union and Common Customs Tariff	2	0	3	1	0
Economic and monetary policy	138	156	179	204	238
Economic, social and territorial cohesion	3	2	3	4	5
Education, vocational training, youth and sport	2	1	0	0	0
Energy	9	12	17	17	21
Environment	12	14	16	22	20
External action by the European Union	5	6	3	2	2
Financial provisions (budget, financial framework,					
own resources, combating fraud)	10	5	8	4	8
Free movement of goods	0	0	1	2	1
Freedom of movement for persons	1	0	0	0	0
Freedom to provide services	0	1	2	0	1
Intellectual property	274	319	320	299	330
Law governing the institutions	180	118	86	117	543
Public health	11	13	19	19	32
Public procurement	15	21	25	22	19
Registration, evaluation, authorisation and restriction of chemicals (REACH Regulation)	10	13	6	7	6
Regulation of digital markets and services	0	0	0	0	6
Research and technological development and space	3	7	2	5	3
Restrictive measures (external action)	72	65	51	122	116
Social policy	1	0	2	4	0
State aid	278	292	273	293	176
Taxation	0	0	0	1	1
Trans-European networks	1	2	1	1	1
Transport	1	7	2	0	1
Total EC Treaty/TFEU	1 217	1 276	1 272	1 341	1 688
Special forms of procedure	40	39	23	37	42
Staff Regulations	141	182	133	96	111
OVERALL TOTAL	1 398	1 497	1 428	1 474	1 841

^{1|} With respect to 2023, the series of 404 essentially identical cases, T-620/23 to T-1023/23, has had an impact on the number of cases pending in the field of 'Law governing the institutions'.

XIII. Cases pending as at 31 December - Bench hearing action (2019-2023) ¹

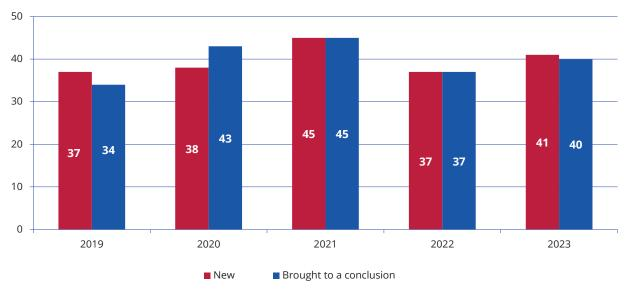
2023



Bench hearing action	2019	2020	2021	2022	2023
Grand Chamber	0	0	0	1	6
President of the General Court	9	4	1	0	2
Chambers (five judges)	88	112	106	206	219
Chambers (three judges)	1 218	1 271	1 261	1 161	1 519
Single judge	0	0	0	7	3
Not assigned	83	110	60	99	92
Total	1 398	1 497	1 428	1 474	1 841

^{1|} With respect to 2023, the series of 404 essentially identical cases, T-620/23 to T-1023/23, has had an impact on the number of cases pending before chambers of three judges

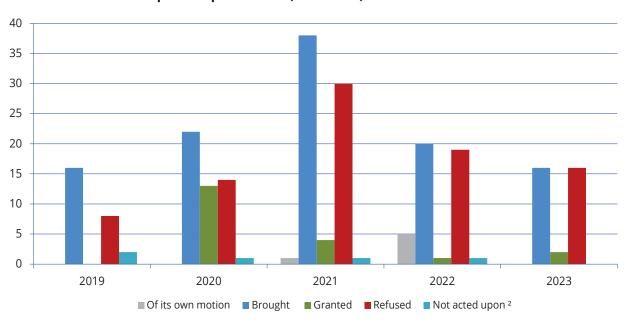
XIV. Miscellaneous – Proceedings for interim measures (2019-2023)



2023

Proceedings for interim measures	New applications for interim measures	Applications for interim measures brought to a conclusion	Outcome: Granted	Outcome: Removed from the register/no need to adjudicate	Outcome: Dismissed
Access to documents	2	2	1	0	1
Agriculture	1	1	0	0	1
Arbitration clause	1	1	0	0	1
Area of freedom, security and justice	1	1	0	0	1
Competition	3	1	0	0	1
Economic and monetary policy	1	1	0	0	1
Financial provisions (budget, financial framework, own resources, combating fraud)	1	1	0	0	1
Law governing the institutions	3	3	0	1	2
Public health	12	11	0	1	10
Public procurement	3	5	1	0	4
Registration, evaluation, authorisation and restriction of chemicals (REACH Regulation)	1	0	0	0	0
Regulation of digital markets and services	2	1	1	0	0
Research and technological development and space	1	1	0	1	0
Restrictive measures (external action)	7	8	3	0	5
Staff Regulations	2	3	0	1	2
Total	41	40	6	4	30

XV. Miscellaneous - Expedited procedures (2019-2023) ¹



Expedited procedures	Of its own motion in 2019	Brought in 2019	Outcome in 2019 / Granted	Outcome in 2019 / Refused	Outcome in 2019 / Not acted upon 2	Of its own motion in 2020	Brought in 2020	Outcome in 2020 / Granted	Outcome in 2020 / Refused	Outcome in 2020 / Not acted upon 2	Of its own motion in 2021	Brought in 2021	Outcomes in 2021 / Granted	Outcome in 2021 / Refused	Outcome in 2021 / Not acted upon 2	Of its own motion in 2022	Brought in 2022	Outcome in 2022 / Granted	Outcome in 2022 / Refused	Outcome in 2022 / Not acted upon 2	Of its own motion in 2023	Brought in 2023	Outcome in in 2023 / Granted	Outcome in 2023 / Refused	Outcome in 2023 / Not acted upon ²
Access to documents	0	2	0	2	0	0	0	0	0	0	0	2	0	2	0	0	0	0	0	0	0	0	0	0	0
Arbitration clause	0	0	0	0	0	0	0	0	0	0	0	0	0	0	0	0	0	0	0	0	0	1	0	1	0
Area of freedom, security and justice	0	0	0	0	0	0	0	0	0	0	0	0	0	0	0	0	1	0	1	0	0	0	0	0	0
Commercial policy	0	1	0	1	0	0	0	0	0	0	0	3	0	3	0	0	0	0	0	0	0	0	0	0	0
Competition	0	2	0	1	0	0	0	1	0	0	0	6	2	4	0	0	0	0	0	0	0	2	0	2	0
Consumer protection	0	0	0	0	1	0	0	0	0	0	0	0	0	0	0	0	0	0	0	0	0	0	0	0	0
Customs union and Common Customs Tariff	0	0	0	0	0	0	0	0	0	0	0	1	0	1	0	0	0	0	0	0	0	0	0	0	0
Economic and monetary policy	0	0	0	0	0	0	0	0	0	0	0	1	0	0	0	0	1	0	1	1	0	2	0	2	0
Economic, social and territorial cohesion	0	0	0	0	0	0	0	0	0	0	0	0	0	0	0	4	0	0	0	0	0	0	0	0	0

^{1|} The General Court may decide to deal with a case before it under an expedited procedure at the request of a main party or, since 1 July 2015, of its own motion.

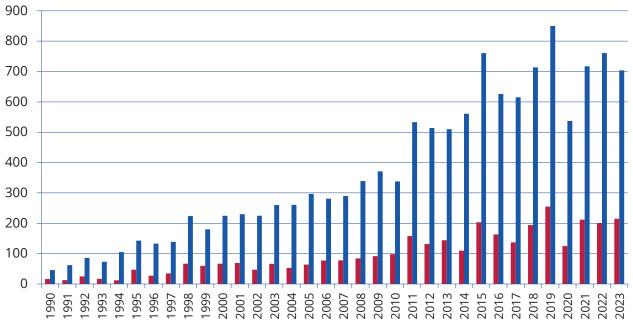
The category 'Not acted upon' covers the following instances: withdrawal of the application for expedition, discontinuance of the action and cases in which the action is disposed of by way of order before the application for expedition has been ruled upon.

Expedited procedures	Of its own motion in 2019	Brought in 2019	Outcome in 2019 / Granted	Outcome in 2019 / Refused	Outcome in 2019 / Not acted upon ²	Of its own motion in 2020	Brought in 2020	Outcome in 2020 / Granted	Outcome in 2020 / Refused	Outcome in 2020 / Not acted upon 2	Of its own motion in 2021	Brought in 2021	Outcomes in 2021 / Granted	Outcome in 2021 / Refused	Outcome in 2021 / Not acted upon 2	Of its own motion in 2022	Brought in 2022	Outcome in 2022 / Granted	Outcome in 2022 / Refused	Outcome in 2022 / Not acted upon ²	Of its own motion in 2023	Brought in 2023	Outcome in in 2023 / Granted	Outcome in 2023 / Refused	Outcome in 2023 / Not acted upon ²
Financial provisions (budget, financial framework, own resources, combating fraud)	0	1	0	0	0	0	1	0	2	0	0	0	0	0	0	0	0	0	0	0	0	0	0	0	0
Intellectual and industrial property	0	5	0	0	0	0	0	0	5	0	0	0	0	0	0	0	0	0	0	0	0	0	0	0	0
Law governing the institutions	0	2	0	1	1	0	5	1	3	1	0	2	0	1	1	0	1	0	1	0	0	0	0	0	0
Public health	0	0	0	0	0	0	2	0	2	0	1	11	2	8	0	0	3	0	3	0	0	3	0	4	0
Public procurement	0	0	0	0	0	0	0	0	0	0	0	2	0	0	0	0	0	1	1	0	0	1	1	0	0
Registration, evaluation, authorisation and restriction of chemicals (REACH Regulation)	0	0	0	0	0	0	0	0	0	0	0	0	0	0	0	0	0	0	0	0	0	1	0	0	0
Regulation of digital markets and services	0	0	0	0	0	0	0	0	0	0	0	0	0	0	0	0	0	0	0	0	0	1	1	0	0
Restrictive measures (external action)	0	1	0	1	0	0	0	0	0	0	0	1	0	1	0	1	13	0	11	0	0	3	0	5	0
Staff Regulations	0	0	0	0	0	0	3	1	1	0	0	2	0	3	0	0	1	0	1	0	0	2	0	2	0
State aid	0	2	0	2	0	0	11	10	1	0	0	7	0	7	0	0	0	0	0	0	0	0	0	0	0
Total	0	16	0	8	2	0	22	13	14	1	1	38	4	30	1	5	20	1	19	1	0	16	2	16	0

^{1|} The General Court may decide to deal with a case before it under an expedited procedure at the request of a main party or, since 1 July 2015, of its own motion.

² The category 'Not acted upon' covers the following instances: withdrawal of the application for expedition, discontinuance of the action and cases in which the action is disposed of by way of order before the application for expedition has been ruled upon.

XVI. Miscellaneous – Appeals against decisions of the General Court to the Court of Justice (1990-2023)



■ Number of decisions against which appeals were brought

■ Total number of decisions open to challenge ¹

Year	Number of decisions against which appeals were brought	Total number of decisions open to challenge ¹	Percentage of decisions against which appeals were brought
1990	16	46	35%
1991	13	62	21%
1992	25	86	29%
1993	17	73	23%
1994	12	105	11%
1995	47	143	33%
1996	27	133	20%
1997	35	139	25%
1998	67	224	30%
1999	60	180	33%
2000	67	225	30%
2001	69	230	30%
2002	47	225	21%
2003	66	260	25%
2004	53	261	20%
2005	64	297	22%
2006	77	281	27%
2007	78	290	27%
2008	84	339	25%
2009	92	371	25%

Total number of decisions open to challenge – judgments, orders concerning interim measures or refusing leave to intervene and all orders terminating proceedings other than those removing a case from the register or transferring a case – in respect of which the period for bringing an appeal expired or against which an appeal was brought.

Year	Number of decisions against which appeals were brought	Total number of decisions open to challenge ¹	Percentage of decisions against which appeals were brought
2010	98	338	29%
2011	158	533	30%
2012	132	514	26%
2013	144	510	28%
2014	110	561	20%
2015	203	761	27%
2016	163	626	26%
2017	137	615	22%
2018	194	714	27%
2019	255	850	30%
2020	125	537	23%
2021	212	717	30%
2022	201	761	26%
2023	215	704	31%

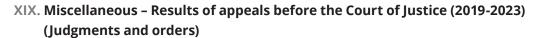
^{1|} Total number of decisions open to challenge – judgments, orders concerning interim measures or refusing leave to intervene and all orders terminating proceedings other than those removing a case from the register or transferring a case – in respect of which the period for bringing an appeal expired or against which an appeal was brought.

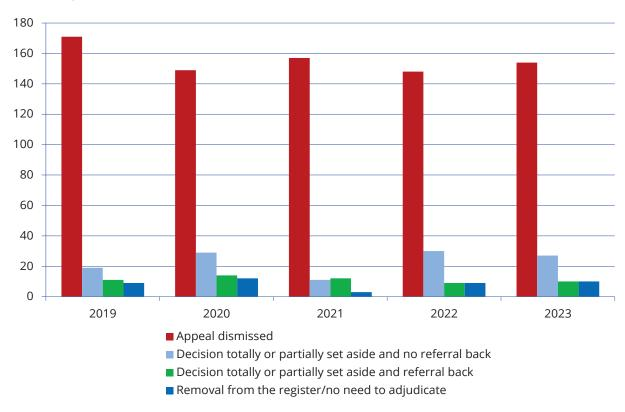
XVII. Miscellaneous – Distribution of appeals before the Court of Justice according to the nature of the proceedings (2019-2023)

Distribution of appeals before the Court of Justice according to the nature of the proceedings	Decisions against which appeals were brought in 2019	Decisions open to challenge in 2019	Appeals as a percentage in 2019	Decisions against which appeals were brought in 2020	Decisions open to challenge in 2020	Appeals as a percentage in 2020	Decisions against which appeals were brought in 2021	Decisions open to challenge in 2021	Appeals as a percentage in 2021	Decisions against which appeals were brought in 2022	Decisions open to challenge in 2022	Appeals as a percentage in 2022	Decisions against which appeals were brought in 2023	Decisions open to challenge in 2023	Appeals as a percentage in 2023
State aid	38	86	44%	9	25	36%	28	44	64%	18	38	47%	30	60	50%
Competition	28	39	72%	4	18	22%	11	19	58%	21	31	68%	17	37	46%
Staff cases	32	110	29%	19	71	27%	26	94	28%	31	116	27%	17	65	26%
Intellectual property	57	315	18%	40	213	19%	60	279	22%	41	271	15%	51	257	20%
Other direct actions	97	297	33%	52	209	25%	85	279	30%	82	297	28%	100	285	35%
Appeals	0	0	0%	0	0	0%	0	0	0%	1	1	100%	0	0	0%
Special forms of procedure	3	3	100%	1	1	100%	2	2	100%	7	7	100%	0	0	0%
Total	255	850	30%	125	537	23%	212	717	30%	201	761	26%	215	704	31%

XVIII. Miscellaneous – Results of appeals before the Court of Justice (2023) (Judgments and Orders)

Results of appeals before the Court of Justice	Appeal dismissed	Decision totally or partially set aside and no referral back	Decision totally or partially set aside and referral back	Removal from the register/no need to adjudicate	Total
Access to documents	3	0	0	0	3
Agriculture	1	0	0	0	1
Arbitration clause	1	0	0	0	1
Citizenship of the Union	1	0	0	0	1
Commercial policy	8	2	0	0	10
Common foreign and security policy	2	0	2	2	6
Competition	6	7	1	0	14
Consumer protection	1	0	0	0	1
Customs union and Common Customs Tariff	1	0	0	0	1
Economic and monetary policy	1	1	0	1	3
Energy	1	0	0	0	1
Environment	3	0	0	0	3
External action by the European Union	0	1	0	0	1
Financial provisions (budget, financial framework, own resources, combating fraud)	0	1	0	0	1
Freedom to provide services	0	0	1	0	1
Intellectual property	45	0	0	1	46
Law governing the institutions	24	0	1	2	27
Procedure	7	0	0	0	7
Public health	4	3	2	0	9
Public procurement	3	1	0	1	5
Registration, evaluation, authorisation and restriction of chemicals (REACH Regulation)	4	0	0	0	4
Staff Regulations	22	1	1	3	27
State aid	16	10	2	0	28
Total	154	27	10	10	201





Results of appeals before the Court of Justice	2019	2020	2021	2022	2023
Appeal dismissed	171	149	157	148	154
Decision totally or partially set aside and no referral back	19	29	11	30	27
Decision totally or partially set aside and referral back	11	14	12	9	10
Removal from the register/no need to adjudicate	9	12	3	9	10
Total	210	204	183	196	201

XX. Miscellaneous – General trend (1989-2023) New cases, completed cases, cases pending

Year	New cases ¹	Completed cases ²	Cases pending on 31 December	
1989	169	1	168	
1990	59	82	145	
1991	95	67	173	
1992	123	125	171	
1993	596	106	661	
1994	409	442	628	
1995	253	265	616	
1996	229	186	659	
1997	644	186	1 117	
1998	238	348	1 007	
1999	384	659	732	
2000	398	343	787	
2001	345	340	792	
2002	411	331	872	
2003	466	339	999	
2004	536	361	1 174	
2005	469	610	1 033	
2006	432	436	1 029	
2007	522	397	1 154	
2008	629	605	1 178	
2009	568	555	1 191	
2010	636	527	1 300	
2011	722	714	1 308	
2012	617	688	1 237	
2013	790	702	1 325	
2014	912	814	1 423	
2015	831	987	1 267	
2016	974	755	1 486	
2017	917	895	1 508	
2018	834	1 009	1 333	
2019	939	874	1 398	
2020	847	748	1 497	
2021	882	951	1 428	
2022	904	858	1 474	
2023	1 271	904	1 841	
Total	20 051	18 210		

^{1 1989:} the Court of Justice referred 153 cases to the newly created Court of First Instance (now the General Court).
1993: the Court of Justice referred 451 cases as a result of the first extension of the jurisdiction of the Court of First Instance.
1994: the Court of Justice referred 14 cases as a result of the second extension of the jurisdiction of the Court of First Instance.
2004-05: the Court of Justice referred 25 cases as a result of the third extension of the jurisdiction of the Court of First Instance.
2016: on 1 September 2016, 139 staff cases were transferred to the General Court.
With respect to 2023, the series of 404 essentially identical cases, T-620/23 to T-1023/23, has had an impact on the number of new and pending cases.

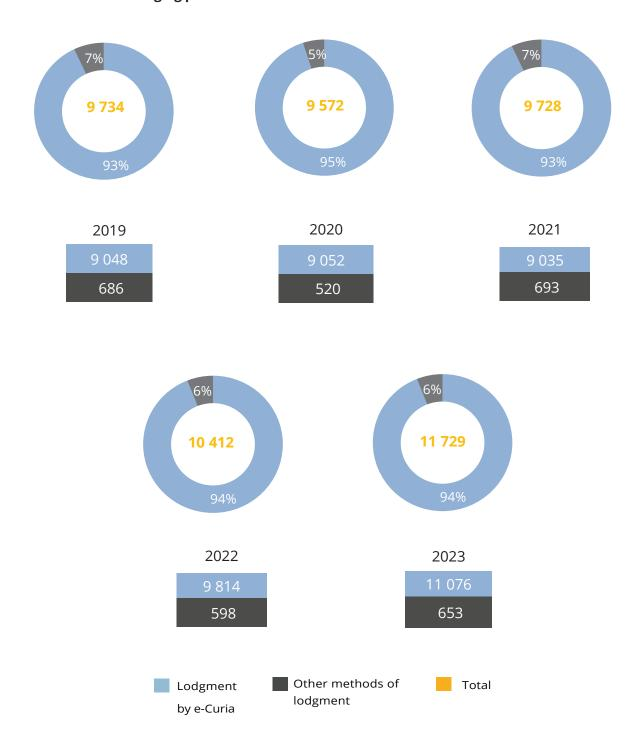
^{2| 2005-06:} the Court of First Instance referred 118 cases to the newly created Civil Service Tribunal.

XXI. Activity of the Registry of the General Court (2019-2023)

Type of act	2019	2020	2021	2022	2023
Procedural documents entered in the register of the Registry ¹	54 723	51 399	56 827	60 961	62 019
Applications initiating proceedings ²	939	847	882	904	1 271
Rate of regularisation of the applications initiating proceedings ³	35.04%	34.59%	41.2%	31.96%	22.9%
Written pleadings (other than applications)	4 446	4 122	4 385	4 888	5 264
Applications to intervene	288	318	306	265	350
Requests for confidential treatment (of data contained in procedural documents) ⁴	251	224	253	371	744
Draft orders prepared by the Registry ⁵ (manifest inadmissibility before service, stay/ resumption, joinder of cases, joinder of a plea of inadmissibility with the substance of the case, uncontested intervention, removal from the register, finding of no need to adjudicate in intellectual property cases, reopening of the oral part of the procedure and rectification)	299	259	371	344	345
Chamber conferences	334	325	338	352	334
Minutes of hearings and records of delivery of judgment	787	589	784	724	790

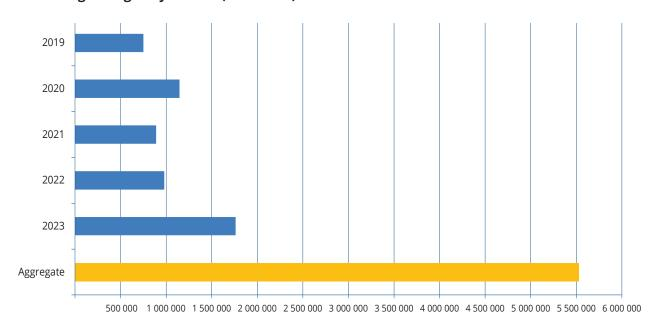
- 1| This number is an indicator of the volume of work of the Registry, since each incoming or outgoing document is entered in the register. The number of procedural documents entered in the register must be assessed in the light of the nature of the proceedings within the Court's jurisdiction. As the number of parties to proceedings is limited in direct actions (applicant, defendant and, as the case may be, intervener(s)), service is effected only on those parties.
- 2| Any written pleadings lodged (including applications) must be entered in the register, placed on the case file, put in order where appropriate, communicated to the judges' chambers with a transmission sheet, which is sometimes detailed, then possibly translated and, lastly, served on the parties.
 - With respect to 2023, the series of 404 essentially identical cases, T-620/23 to T-1023/23, has had an impact on the number of cases brought.
- 3| Where an application initiating proceedings (or any other written pleading) does not comply with certain requirements, the Registry ensures that it is put in order, as provided in the Rules of Procedure.
 - With respect to 2023, the series of 404 essentially identical cases, T-620/23 to T-1023/23, has had an impact on the rate of regularisation of applications initiating proceedings. If that series of cases is excluded then 33.5% of applications initiating proceedings would have been the subject of a request to put the application in order.
- 4 The number of requests for confidentiality is without prejudice to the amount of data contained in one or more pleadings for which confidential treatment is requested.
 - With respect to 2023, the series of 404 essentially identical cases, T-620/23 to T-1023/23, has had an impact on the number of applications for the omission of data.
- 5| Since the entry into force, on 1 July 2015, of the new Rules of Procedure of the General Court, certain decisions that were previously taken in the form of orders (stay/resumption, joinder of cases, intervention by a Member State or an institution where confidentiality is not raised) have been taken in the form of a simple decision added to the case file.

XXII. Methods of lodging procedural documents before the General Court ¹



^{1|} Since 1 December 2018, e-Curia has become the mandatory means of exchanging documents with the representatives of the parties in all proceedings before the General Court (without prejudice to the exceptions under the rules).

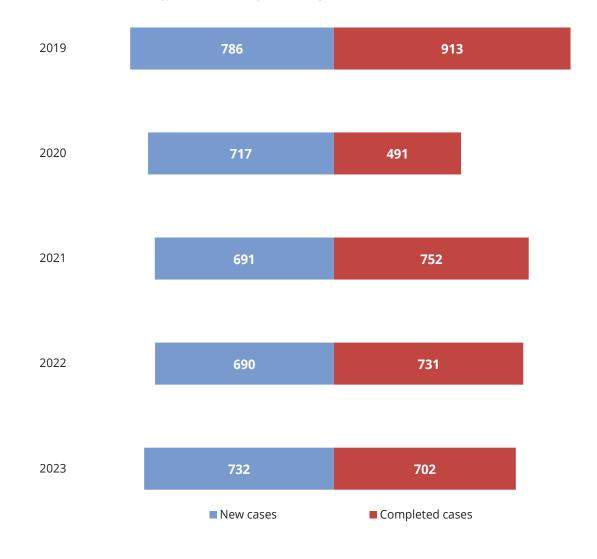
XXIII. Pages lodged by e-Curia (2019-2023) ¹



Year	Pages lodged by e-Curia
2019	749 895
2020	1 146 664
2021	889 353
2022	979 676
2023	1 762 453
Aggregate	5 528 041

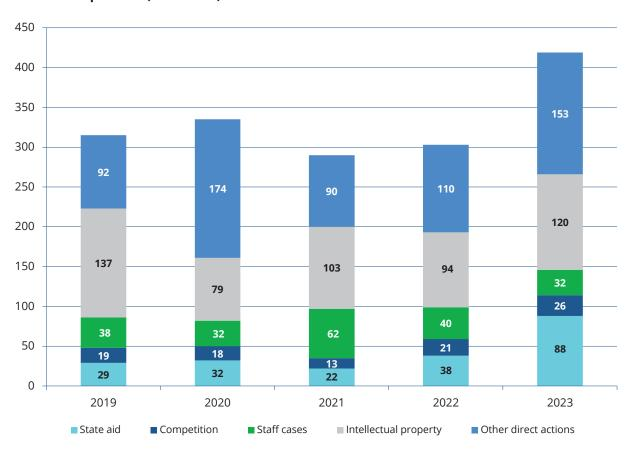
With respect to 2023, the series of 404 essentially identical cases, T-620/23 to T-1023/23, has had an impact on the number of pages lodged by e-Curia. Accordingly, 682 309 pages in total were lodged in October 2023 alone.

XXIV. Notices in the Official Journal of the European Union (2019-2023) ¹



^{1|} In accordance with the Rules of Procedure (Articles 79 and 122), notices concerning new applications and decisions which close the proceedings must be published in the *Official Journal of the European Union*.

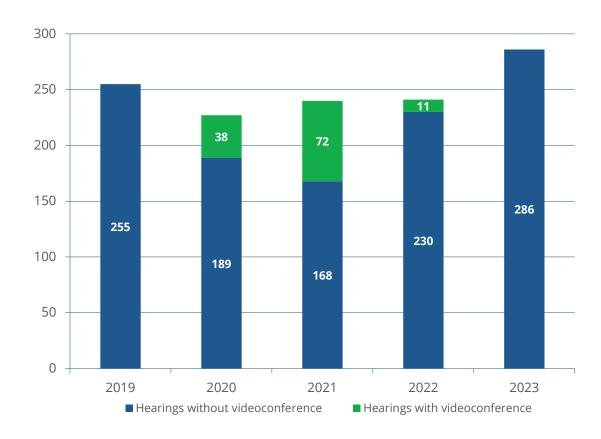
XXV. Cases pleaded (2019-2023) ¹



Year	Cases pleaded	
2019	315	
2020	335	
2021	290	
2022	303	
2023	419	

¹ The number of cases pleaded is calculated irrespective of the joinder of cases and of joint hearings.

XXVI. Hearings (2019-2023) ¹



Year	Hearings
2019	255
2020	227
2021	240
2022	241
2023	286

The number of hearings takes account of the joinder of cases and of joint hearings (a hearing in joined cases or a joint hearing = one hearing).



Court of Justice L-2925 Luxembourg Tel. +352 4303-1

General Court L-2925 Luxembourg Tel. +352 4303-1

The Court on the internet: curia.europa.eu

Text completed in February 2024 / Figures correct as at 31.12.2023

Layout: Court of Justice of the European Union| Communications Directorate | Publications and Electronic Media Unit, 2024

All photos © European Union unless otherwise stated.

Any use or reproduction of photos or other material of which the European Union is not the copyright holder is prohibited without the authorisation of the copyright holders.

Neither the Court of Justice of the European Union nor any person acting on behalf of the Institution may be held responsible for any use that may be made of the information contained herein.

Reuse is authorised provided the source is acknowledged.

© European Union, 2024

PDF ISBN 978-92-829-4524-7 doi:10.2862/967475 QD-02-24-325-EN-N PRINT ISBN 978-92-829-4522-3 doi:10.2862/96071 QD-02-24-325-EN-C



Directorate for Communication

Publications and Electronic Media Univ

March 2024



PDF ISBN 978-92-829-4524-7 doi:10.2862/967475 QD-02-24-325-EN-N PRINT ISBN 978-92-829-4522-3 doi:10.2862/96071 QD-02-24-325-EN-C